### **BP/LBP/RP6**

## Bearing Plates

Bearing plates give greater bearing surface than standard cut washers, and help distribute the load at these critical connections.

The BP1/2-3 and BP5/8-3 are 3"  $\times$  3" bearing plates that meet the latest requirements of the IRC and IBC. These plate washers are available uncoated or with a hot-dip galvanized (HDG) coating.

The BPS and LBPS are bearing plates that offer increased flexibility while meeting the latest requirements of the code for 2x4 and 2x6 walls. The slotted hole allows for adjustability to account for bolts that are not in the middle of the sill plate.

The BP5/8SKT uses 1/4" x 1/4" Strong-Drive® SDS Heavy-Duty Connector screws to provide lateral resistance when 5/4" diameter sill holes are overdrilled (screws are provided). The shear capacity of the connection and the sill/anchor bolt shall be determined by the designer for each installation.

The RP6 retrofit plate is installed on the outside of masonry buildings and helps tie the walls to the roof or floor structure with a 4"-diameter rod.

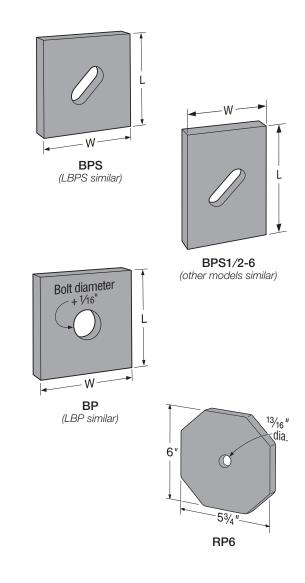
### Material: See table

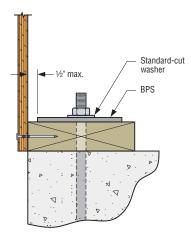
**Finish:** LBP, LBPS — galvanized; BP7/8-2, BP5/8S — zinc plated; BPS, BP — none; RP6 — Simpson Strong-Tie gray paint. BPs, BPSs and RP6 may be ordered HDG; LBP and LBPS products may be ordered ZMAX®; contact Simpson Strong-Tie. See Corrosion Information, pp. 12–15. BPs available in black powder coat; add PC to model number.

#### Installation:

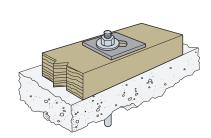
- See General Notes.
- BP/BPS For shearwall applications, position edge of plate washer within ½" of sheathed edge of sill plate.
- BPS-6 plate washers are sized to accommodate the ½" from the sheathed edge in single- and double-sheathed 2x6 walls.
- Standard-cut washer required with BPS slotted bearing plates.
   Washer not required when used with Titen HD® heavy-duty screw anchors.

Codes: See p. 11 for Code Reference Key Chart; 2012/2015/2018/2021 IRC R602.11.1, 2015/2021 SDPWS 4.3.6.4.3

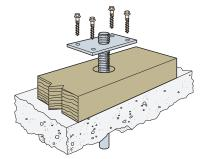




Typical BPS Installed as a Shear Anchor



Typical BPS Installation



The BP5/8SKT is used when %" diameter sill bolt holes are overdrilled

# Strong-Tie

## Bearing Plates (cont.)

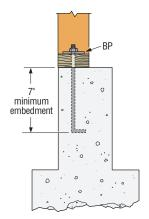
These products are available with additional corrosion protection. For more information, see p. 14.

Bolt Diameter	Model No.	Thickness	Dimensi	Code	
(in.)			W	L	Ref.
3/8	BP 3/8-2	3/16"	2	2	IBC, FL
1/2	LBP 1/2	9/64"	2	2	PR
	LBPS 1/2	%4"	3	3	
	BPS 1/2-3	3 ga.	3	3	
	BPS 1/2-6	3 ga.	3	41/2	
	BP 1/2	3/16"	2	2	IBC, FL
	BP 1/2-3	3 ga.	3	3	
5/8	LBP 5/8	9/64"	2	2	PR
	LBPS 5/8	9/64"	3	3	
	BPS 5/8-3	3 ga.	3	3	
	BPS 5/8-6	3 ga.	3	41/2	
	BP 5/8-2	3/16"	2	2	IBC, FL
	BP5/8SKT	3 ga.	4	2	PR
	BP 5/8	1/4"	21/2	21/2	
	BP 5/8-3	3 ga.	3	3	IBC, FL
3/4 7/8	BP 3/4-3	3 ga.	3	3	
	BPS 3/4-3	3 ga.	3	3	PR
	BPS 3/4-6	3 ga.	3	41/2	
	RP6	3/8"	6	5¾	
	BP 7/8-2	3/8"	1 <sup>15</sup> / <sub>16</sub>	21/4	
	BP 7/8	5/16"	3	3	
1	BP1	3/8"	31/2	31/2	

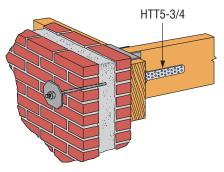


Standard-cut washer required with BPS 1/2-3, BPS 5/8-3, BPS 3/4-3, BPS 1/2-6, BPS 5/8-6, and BPS 3/4-6 (not provided) per the 2012/2015/2018/2021 IRC and 2015/2021 SDPWS.





Typical BP Installed with a Mudsill Anchor Bolt



Typical RP6 Installation

# Your Resource for URM Building Retrofit

Unreinforced masonry (URM) construction was commonplace from the 1800s up through the early 1900s. Unfortunately, unretrofitted URM structures are at a high risk of incurring major damage or failing in a significant lateral-load event, such as an earthquake. Tools for assessing and designing needed retrofits to mitigate risk to life, reduce damage and recovery time, and safeguard the historic integrity of these structures are available on our URM Retrofit Solutions page at **strongtie.com/urmretrofit**.



## **BP/LBP** Bearing Plates



Bearing plates give greater bearing surface than standard cut washers, and help distribute the load at these critical connections.

The BP½-3 and BP5⁄-3 are 3"  $\times$  3" bearing plates that meet the latest requirements of the IRC and IBC. These plate washers are available uncoated or with a hot-dip galvanized (HDG) coating.

The BPS and LBPS are bearing plates that offer increased flexibility. The slotted hole allows for adjustability to account for bolts that are not in the middle of the track-bottom plate.

Material: See table

Finish: LBP, LBPS and BP5/8S — Galvanized;

BP7/8-2 and BP5/8S — Zinc Plated; BPS, BP — None.

BPs and BPSs may be ordered HDG;

LBP and LBPS products may be ordered ZMAX®; contact

Simpson Strong-Tie. Refer to pp. 17–19 for Corrosion Information.

### Installation:

- See General Notes on pp. 13-15.
- BP/BPS For shearwall applications, position edge of plate washer within ½" of sheathed edge of track-bottom plate.

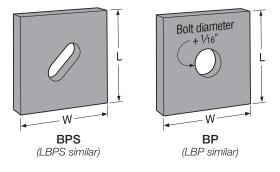
Codes: See p. 11 for Code Reference Key Chart

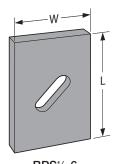
	Bolt Dia.	Model No.	Thickness	Dimensions (in.)		Code
	(in.)			W	L	Ref.
	3/8	BP3/8-2	3/16"	2	2	IBC, FL
	1/2	LBP1/2	9/64"	2	2	_
		LBPS1/2	9/64"	3	3	
		BPS1/2-3	3 ga.	3	3	
		BPS1/2-6	3 ga.	3	41/2	
		BP1/2	3/16"	2	2	
		BP1/2-3	3 ga.	3	3	IBC, FL
		LBP5/8	%4"	2	2	_
	5⁄8	LBPS5/8	%4"	3	3	
		BPS5/8-3	3 ga.	3	3	
		BPS5/8-6	3 ga.	3	41/2	
		BP5/8-2	¾6"	2	2	IBC, FL
		BP5/8	1/4"	21/2	21/2	_
		BP5/8-3	3 ga.	3	3	
	3/4	BP3/4	5/16"	23/4	23/4	IBC, FL
		BP3/4-3	3 ga.	3	3	
		BPS3/4-3	3 ga.	3	3	
		BPS3/4-6	3 ga.	3	41/2	
	7/8	BP7/8-2	3/8"	1 15/16	21/4	_
		BP7/8	5/16"	3	3	
	1	BP1	3/8"	3½	31/2	

- These products are available with additional corrosion protection.

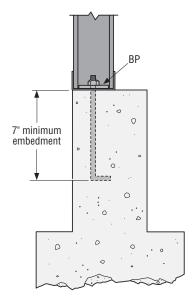
  Additional products on this page may also be available with this option.

  Check with Simpson Strong-Tie for details.
  - Standard cut washer required with BPS1/2-3, BPS5/8-3, BPS3/4-3, BPS1/2-6, BPS5/8-6 and BPS3/4-6 (not provided) per the 2015 IRC and 2015 SPDWS.





BPS½-6 (other models similar)



Typical BP Installed with a Bottom Track Anchor Bolt