HSS/SS

SIMPSON Strong-Tie

Stud Shoes

Stud shoes reinforce studs notched in construction. They are not a total replacement of removed material. Installs over pipe up to 2% outside diameter.

HSS stud shoes provide tension load capacity as well as increased compression loads. Flared flange provides greater strength.

Material: 16 gauge Finish: Galvanized Installation:

- Use all specified fasteners; see General Notes
- HSS Bend flanges at 90° angle during installation, then bend back and screw into position (screws included)
- Bend flanges one cycle only

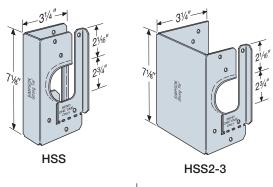
Codes: See p. 11 for Code Reference Key Chart

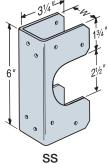
- International Residential Code® 2012/2015/2018/2021 R602.6 and P2603.2.1
- International Building Code® 2012 2308.9.10 and 2308.9.11; 2015/2018/2021 2308.5.9 and 2308.5.10
- \bullet International Plumbing Code 2012/2015/2018/2021 305.6

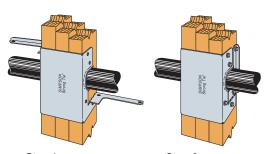


Model No.	Stud Size	W (in.)	Fasteners (in.)	Allowable Loads ¹			Code
				DF/SP			
				Compression			Ref.
				Floor (100)	Roof (125)	Tension	
SS1.5	2x	1 %16	(12) 0.148 x 1½	500	500	_	IBC, FL, LA
SS2.5	3x	2%16	(12) 0.148 x 1½	730	740	_	
SS3	(2) 2x	31/16	(12) 0.148 x 3	730	830	_	
SS4.5	(3) 2x	4%16	(14) 0.148 x 3	840	840	_	
HSS2-SDS1.5	2x	1 %16	(12) 1/4 x 1 1/2 SDS	1,165	1,165	1,025	
HSS2-2-SDS3	(2) 2x	3	(12) 1/4 x 3 SDS	1,165	1,165	1,025	
HSS2-3-SDS3	(3) 2x	4%16	(12) 1/4 x 3 SDS	990	990	960	
HSS4-SDS3	4x	3%16	(12) 1/4 x 3 SDS	1,205	1,205	1,025	

- Roof loads are 125% of floor loads unless limited by other criteria.
 Floor loads may be adjusted for load durations according to the code provided they do not exceed those in the roof column.
- Fasteners: Nail dimensions are listed diameter by length. SDS screws are Simpson Strong-Tie® Strong-Drive SDS Heavy-Duty Connector screws. See pp. 21–22 for fastener information.



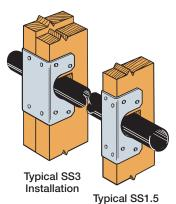




Step 1 Install HSS (HSS2-3 shown) over stud with flanges bent at a 90° angle.

Step 2
Bend HSS (HSS2-3 shown) flanges one time only. Screw into position.

C-C-2021 @2021 SIMPSON STRONG-TIE COMPANY INC.



Installation

Miscellaneous