Outdoor Accents®

Decorative Hardware

The Outdoor Accents decorative hardware product line features connectors and fasteners that bring beauty and strength to custom outdoor living structures. The two connector designs — Mission Collection® and Avant Collection™ - offer a choice of styles, from ornate and traditional to clean and simple. Both collections install with an innovative, load-rated hex-head washer and fastener combination, delivering the appearance of a bolt while providing the easy installation and convenience of a screw.

Outdoor Accents connectors include post bases to secure wood columns to concrete while providing a 1" stand-off height that helps reduce decay. These bases accommodate lumber in both nominal and rough sizes. Optional decorative side plates are available to give the look of a four-sided post base.

Angles make connections between beams and posts stronger and provide more consistent, straight corners for a variety of outdoor projects. Flat T and L straps provide reinforcement for connections where one lumber piece intersects another at a 90° angle. The deck joist tie attaches 2x joists to the side of 4x or larger support posts. Both collections also feature gable plates and decorative washers to add flair to any outdoor living project.

Additionally, the Essentials Collection features concealed flange hangers that work with both styles and the Accessories Collection features products that add decorative accents to any project, including the new APBDW composite wrap. Featuring the arched profile of the Mission Collection, the wrap provides a decorative finish over most nominal 4x4 and 6x6 post bases.

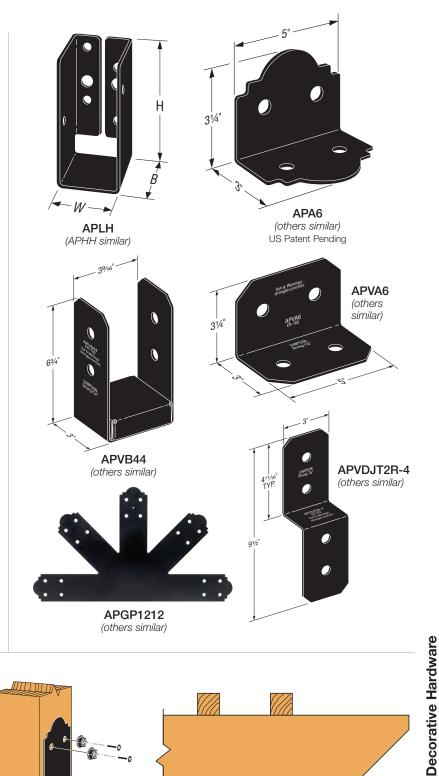
Material: See tables

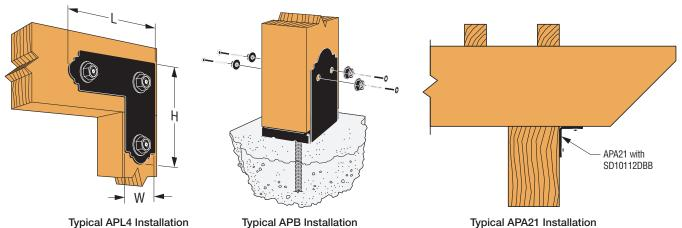
Finish: ZMAX® with black powder coat

Installation:

- Use all specified fasteners; see General Notes
- Outdoor Accents connectors must be installed with the Hex-Head Washer (STN22) and Structural Wood screw (SDWSDBB) combination. Some items require Strong-Drive® SD Connector screws.

Codes: See p. 11 for Code Reference Key Chart





Outdoor Accents - Mission Collection

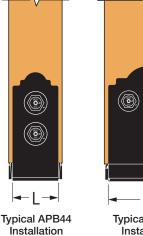


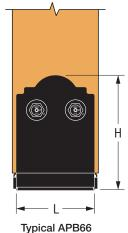
Decorative Hardware

Post Bases

Model	G	a.	Dim	ensions	(in.)	Fasten	er Qty.	DF/SP Allov	vable Loads	Code
No.	Base	Strap	L	W	Н	Column	Anchor	Uplift (160)	Down (100)	Ref.
APB44	16	12	3	3%16	7	4	(1) %	1,035	6,725	
APB44R	16	12	3	41/16	6¾	4	(1) %	1,035	6,725	
APB66	12	12	5	5½	71/2	4	(1) 5/8	1,260	11,450	
APB66R	12	12	5	6	71/4	4	(1) %	1,260	11,450	IBC,
APB88	14	12	7	71/2	10%6	8	(2) 5/8	2,670	22,255	FL, LA
APB88R	14	12	7	8	105/16	8	(2) 5/8	2,670	22,255	
APB1010	14	12	9	9½	11	8	(2) 5/8	2,365	23,725	
APB1010R	14	12	9	10	10¾	8	(2) %	2,365	23,725	

- 1. Uplift loads have been increased for earthquake or wind loading with no further increase allowed. Reduce where other loads govern.
- 2. Downloads may not be increased for short-term loading.
- 3. Specifier is to design concrete and anchorage for uplift loads. Visit strongtie.com for more information about stainless-steel Titen HD® or SET-3G™ applications.
- 4. Downloads shall be reduced where limited by capacity of the post.
- 5. All post fasteners are Outdoor Accents® SDWS22312DBB structural wood screws inserted through an STN22 hex-head washer.
- 6. Post bases do not provide adequate resistance to prevent members from rotating about the base and therefore are not recommended for installations that lack top support (such as fences or unbraced carports).
- 7. Fasteners sold separately.



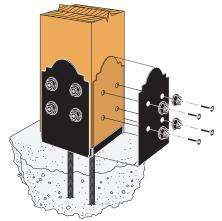


. Installation

Decorative Side Plates

Model	Ga.	Dimensi	ons (in.)	Fastener Qty.	
No.	ua.	W	Н	Column	
APB44DSP		3	6¾	4	
APB66DSP	12	5 71/4		4	
APB88DSP	12	7	10%6	0	
APB1010DSP		9	10¾	8	

- 1. All fasteners are a Simpson Strong-Tie® SDWS22312DBB inserted through an STN22 hex-head washer. Quantities listed are for two parts.
- 2. Install top of decorative side plates flush to top of post base strap legs. Decorative side plates installed on APB post bases will be raised up 1/4" from the bottom of the post base, while installations on rough models will not.
- 3. Fasteners sold separately.

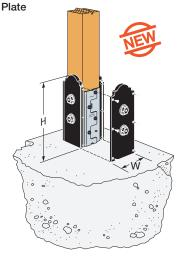


APB88 with Optional **Decorative Side Plate**

Decorative Post Base Wrap

	Model No.	Post Size	Height (in.)	Installs With	Coating Material	Packaging Quantity
į	APBDW44	4x4 post	1011/16	(12) black screws	Composite	(1) 4-sided set
į	APBDW66	6x6 post	11 7⁄16	(included)	plastic	(1) 4-Sided Set

^{1.} Wraps around the MPBZ moment post base as well as the CBSQ, ABUZ, ABWZ and ABAZ post bases (only with screw and nail applications; will not work over bolts).



APBDW44

Outdoor Accents - Mission Collection

SIMPSON Strong-Tie

Decorative Hardware

Heavy Angles

Model		Dimensions (in.)		Fastener Qty.		DF/SP Allov	Code		
No. Ga	Ga.		W ₁	W ₂	Column	Beam	Uplift (160)	F ₁ (160)	Ref.
APA4	12	3	31/4	3	2	2	710	1,220	IBC,
APA6	12	5	3¾	3½	4	4	1,350	1,985	FL, LA

- Allowable loads have been increased for wind or earthquake loading with no further increase allowed. Reduce where other loads govern.
- Connector table loads and fastener quantitities are listed for two parts. For single part installations, use half the listed values.
- 3. All fasteners are Outdoor Accents® SDWS22312DBB structural wood screws inserted through an STN22 hex-head washer.
- 4. Fasteners sold separately.



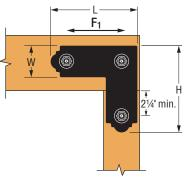
Model	Ga	Dimensions (in.)			Fasten	er Qty.	DF/SP Allov	Code	
No.		L	W ₁	W ₂	Column	Beam	Uplift (160)	F ₁ (160)	Ref.
APA21	14	1%	2	11/2	1	1	200	120	IBC, FL, LA

- Allowable loads have been increased for wind or earthquake loading with no further increase allowed. Reduce where other loads govern.
- 2. Allowable loads and fastener quantities are for a single part.
- 3. All fasteners are Outdoor Accents® SD10112DBB connector screws.
- 4. Fasteners sold separately.

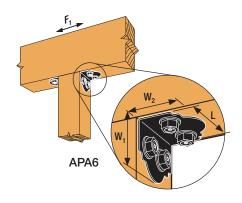
Beam-to-Column Ties and Flat Straps

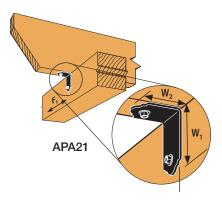
	Model		Dimensions (in.)			er Qty	DF/SP Allov	vable Loads	0-4-
Model No.	Ga.	W	L	Н	Column	Beam	Uplift/ Tension (160)	F ₁ (160)	Code Ref.
APL4	12	3	81/4	81/4	2	4	1,155	670	
APL6	12	5	111/4	111/4	4	6	1,905	1,340	IBC,
APT4	12	3	13½	81/4	2	4	1,330	1,015	FL, LA
APT6	12	5	17½	111/4	4	8	2,130	1,425	
APST412	12	3	111/4	_	_	8	850	_	
APST612	12	5	111/4		_	8	1,505		

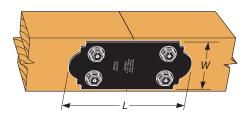
- Allowable loads have been increased for wind or earthquake loading with no further increase allowed. Reduce where other loads govern.
- 2. Connector table loads and fastener quantities are listed for two parts. For single part installations, use half the listed values.
- All fasteners are Outdoor Accents® SDWS22312DBB structural wood screws inserted through an STN22 hex-head washer.
- 4. Fasteners sold separately.



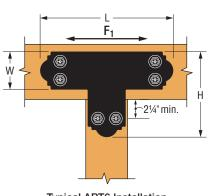
Typical APL4 Installation







Typical APST612 Installation (APST412 similar)



Typical APT6 Installation

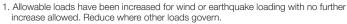
Outdoor Accents - Mission Collection

SIMPSON Strong-Tie

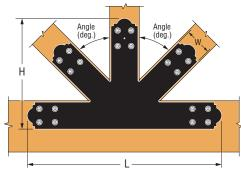
Decorative Hardware

Gable Plates

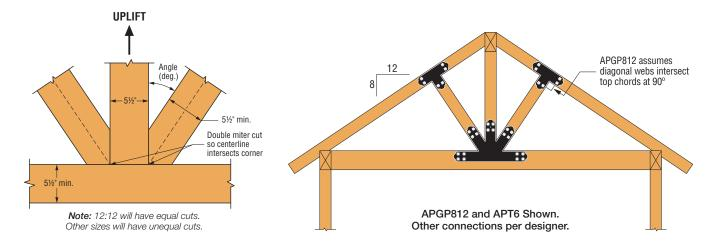
Model	Ga.	Roof Pitch	Angle (deg.)		ns		Fastener Qty.		DF/SP Allowable Loads	Code Ref.	
No.		PILCII	(deg.)	w	Н	L	Beam	Center Column	Angled Struts	Uplift (160)	Kei.
APGP612		6:12	27°								
APGP812	12	8:12	34°	5	201/2	36	16	8	16	3,925	_
APGP1212		12:12	45°								



- 2. Connector table loads and fastener quantities are listed for two parts. For single part installations, use half the listed values.
- 3. Uplift loads apply to the connection between the center vertical post and the beam.
- 4. All fasteners are a Simpson Strong-Tie® SDWS22312DBB inserted through an STN22 hex-head washer. Quantities listed are for two parts.
- 5. Fasteners sold separately.



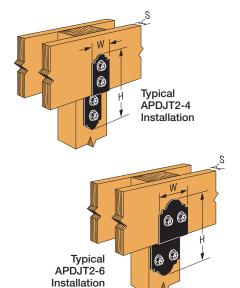
APGP1212



Deck Joist Tie

Model	Ga.	Din	Dimensions (in.)			ener ınd Length	DF/SP A Down	Code	
No.	ua.	S	w	Н	Column	Joist	Floor (100)	Roof (125)	Ref.
APDJT2-4	12	1½	3	10	(2) 31/2"	(2) 51/2"	1,870	2,340	
APDJT1.75-4	12	13⁄4	3	9¾	(2) 31/2"	(2) 5½"	1,870	2,340	
APDJT2R-4	12	2	3	9½	(2) 31/2"	(2) 5½"	1,870	2,340	IBC,
APDJT2-6	12	1½	5	10	(2) 31/2"	(2) 5½"	1,870	2,340	FL, LA
APDJT1.75-6	12	13⁄4	5	9¾	(2) 31/2"	(2) 5½"	1,870	2,340	
APDJT2R-6	12	2	5	9½	(2) 31/2"	(2) 5½"	1,870	2,340	

- Roof loads are 125% of floor loads unless limited by other criteria.
 Floor loads may be adjusted for load durations according to the code provided they do not exceed those in the roof column.
- Allowable loads and fastener quantities are per part. APDJT1.75 model loads for Western Red Cedar are 1,430 lb. floor (100) and 1,790 lb. roof (125).
- Joist fastener is an Outdoor Accents® SDWS22512DBB structural wood screw inserted through an STN22 hex-head washer. Post fastener is an SDWS22312DBB structural screw inserted through an STN22 hex-head washer.
- Fasteners sold separately.



C-C-2021 @2021 SIMPSON STRONG-TIE COMPANY INC.

Decorative Hardware





Decorative Hardware

Post Base

Model	Ga.		Dimensions (in.)			Fastener Qty.		DF/SP Allowable Loads		Code
No.	Base	Strap	L	W	Н	Column	Anchor Dia. (in.)	Uplift (160)	Down (100)	Ref.
APVB44	16	12	3	3%6	6¾	4	(1) 5/8	1,035	6,725	
APVB44R	16	12	3	41/16	6½	4	(1) 5/8	1,035	6,725	
APVB66	12	12	5	5½	613/16	4	(1) 5/8	1,260	11,450	
APVB66R	12	12	5	6	6%6	4	(1) 5/8	1,260	11,450	IBC,
APVB88	14	12	7	7½	9%	8	(2) 5/8	2,670	22,255	FL, LA
APVB88R	14	12	7	8	9%	8	(2) 5/8	2,670	22,255	
APVB1010	14	12	9	91/2	9¾	8	(2) 5/8	2,365	23,725	
APVB1010R	14	12	9	10	9½	8	(2) 5/8	2,365	23,725	

- 1. Uplift loads have been increased for wind or earthquake loading with no further increase allowed. Reduce where other loads govern.
- 2. Downloads may not be increased for short-term loading.
- 3. Specifier is to design concrete and anchorage for uplift loads. Visit strongtie.com for more information about stainless-steel Titen HD® or SET-3G™ applications.
- 4. Downloads shall be reduced where limited by capacity of the post.
- 5. All column fasteners are Outdoor Accents SDWS22312DBB structural wood screws inserted through an STN22 hex-head washer.
- 6. Column bases do not provide adequate resistance to prevent members from rotating about the base and therefore are not recommended for installations that lack top support (such as fences or unbraced carports).
- 7. Fasteners sold separately.

Decorative Side Plates

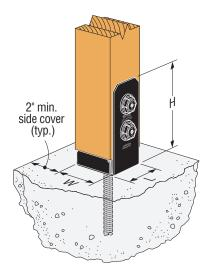
Model	Ga.	Dimen	sions (in.)	Fastener Qty.
No.	ua.	W	Н	Column
APVB44DSP		3	6½	4
APVB66DSP	40	5	6%6	4
APVB88DSP	12	7	9%	0
APVB1010DSP		9	9½	8

- 1. All fasteners are Outdoor Accents SDWS22312DBB inserted through an STN22 hex-head washer. Quantities listed are for two parts.
- 2. Install top of decorative side plates flush to top of post base strap legs. Decorative side plates installed on APVB post bases will be raised up 1/4" from the bottom of the post base, while installations on rough models will not.
- 3. Fasteners sold separately.

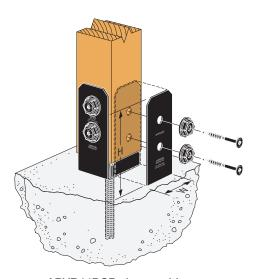
Deck Joist Tie

Model	Ga.		imensioi (in.)	ns		Quantity ength	DF. Allowable D	Code	
No.	ua.	S	w	Н	Column	Joist	Floor (100)	Roof (125)	Ref.
APVDJT2-4	12	1½	3	10	(2) 31/2"	(2) 51/2"	1,870	2,340	
APVDJT1.75-4	12	13/4	3	93/4	(2) 31/2"	(2) 51/2"	1,870	2,340	
APVDJT2R-4	12	2	3	91/2	(2) 31/2"	(2) 51/2"	1,870	2,340	IBC,
APVDJT2-6	12	11/2	5	81/2	(2) 31/2"	(2) 51/2"	1,870	2,340	FL, LA
APVDJT1.75-6	12	13/4	5	81/4	(2) 31/2"	(2) 51/2"	1,870	2,340	
APVDJT2R-6	12	2	5	8	(2) 31/2"	(2) 51/2"	1,870	2,340	

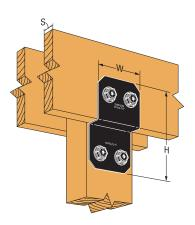
- 1. Roof loads are 125% of floor loads unless limited by other criteria. Floor loads may be adjusted for load durations according to the code, provided they do not exceed those in the roof column.
- 2. Allowable loads and fastener quantities are per part. APVDJT1.75 model loads for Western Red Cedar are 1,430 lb. floor (100) and 1,790 lb. roof (125).
- 3. Joist fastener is an Outdoor Accents® SDWS22512DBB structural wood screw inserted through an STN22 hex-head washer. Column fastener is an SDWS22312DBB structural screw inserted through an STN22 hex-head washer.
- 4. Fasteners sold separately.



APVB44



APVB44DSP shown with APVB44 post base



APVDJT2-6



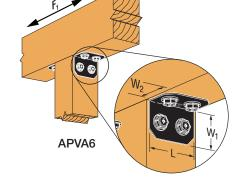


Decorative Hardware

Heavy Angles

Model	Ga.	Γ	Dimension (in.)	S	Fast Qua	ener ntity	DF/ Allowab	Code	
No.	ua.	L	W ₁	W ₂	Column	Beam	Uplift (160)	F ₁ (160)	Ref.
APVA4	12	3	31/4	3	2	2	710	1,220	IBC,
APVA6	12	5	31/4	3	4	4	1,350	1,985	FL, LA

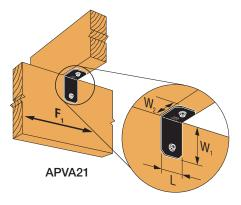
- 1. Allowable loads have been increased for wind or earthquake loading with no further increase allowed. Reduce where other loads govern.
- 2. Connector table loads and fastener quantities are listed for two parts. For single part installations, use half the listed values.
- 3. All fasteners are Outdoor Accents® SDWS22312DBB structural wood screws inserted through an STN22 hex-head washer.
- 4. Fasteners sold separately.



Light Rafter Tie

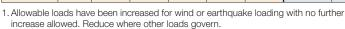
Model No.	Ga.	Dimensions (in.)			Fastener Quantity		DF/SP Allowable Loads		Code	
		L	W ₁	W ₂	Column	Beam	Uplift (160)	F ₁ (160)	Ref.	
APVA21	14	1%	2	1½	1	1	200	120	IBC, FL, LA	

- 1. Allowable loads have been increased for wind or earthquake loading with no further increase allowed. Reduce where other loads govern.
- 2. Allowable loads and fastener quantities are for a single part.
- 3. All fasteners are Outdoor Accents SD10112DBB connector screws.
- 4. Fasteners sold separately.

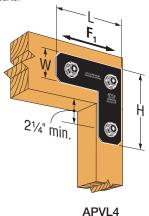


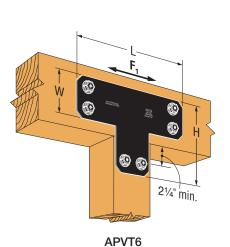
Beam-to-Column Ties and Flat Straps

Model No.	Ga.	Dimensions (in.)			Fastener Quantity		DF/SP Allowable Loads		Code
		W	L	Н	Column	Beam	Uplift (160)	F ₁ (160)	Ref.
APVL4	12	3	81/4	81/4	2	4	1,155	670	
APVL6	12	5	101/2	10½	4	6	1,905	1,340	IBC,
APVT4	12	3	13½	81⁄4	2	4	1,330	1,015	FL, LA
APVT6	12	5	16	10½	4	8	2,130	1,425	
APVST412	12	3	111/4	_	_	8	850	_	
APVST610	12	5	9¾	_	_	8	1,505	_	



- 2. Connector table loads and fastener quantities are listed for two parts. For single part installations, use half the listed values.
- 3. All fasteners are Outdoor Accents SDWS22312DBB structural wood screws inserted through an STN22 hex-head washer.
- 4. Fasteners sold separately.







C-C-2021 @2021 SIMPSON STRONG-TIE COMPANY INC.

C-C-2021 @2021 SIMPSON STRONG-TIE COMPANY INC.



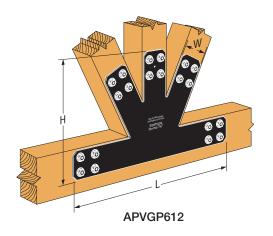


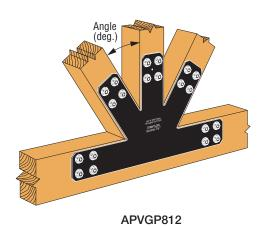
Decorative Hardware

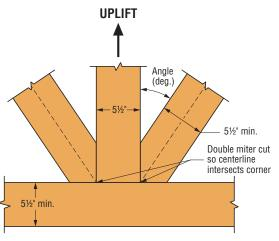
Gable Plates

Model No.	Ga.	Roof Pitch	Angle (deg.)	Dimensions (in.)			Fastener Quantity			DF/SP Allowable Loads	Code
				W	Н	L	Beam	Center Column	Angled Struts	Uplift (160)	Ref.
APVGP612	6:12 12 8:12 12:12	6:12	27°	5	19¾	34½	16	8	16	3,925	_
APVGP812		8:12	34°								
APVGP1212		45°									

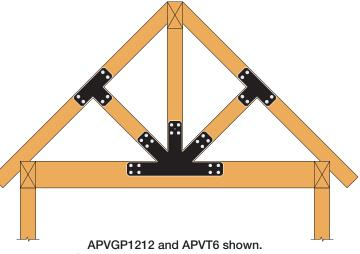
- 1. Allowable loads have been increased for wind or earthquake loading with no further increase allowed. Reduce where other loads govern.
- 2. Connector table loads and fastener quantities are listed for two parts. For single part installations, use half the listed values.
- 3. Uplift loads apply to the connection between the center vertical post and the beam.
- 4. All fasteners are Outdoor Accents® SDWS22312DBB inserted through an STN22 hex-head washer. Quantities listed are for two parts.
- 5. Fasteners sold separately.







Note: 12:12 will have equal cuts. Other sizes will have unequal cuts.



(other connectors not shown for clarity, connections and roof pitch designed by others.)

New Avant gable plates for 4x lumber coming soon (APVGP1212-4). See strongtie.com/avant for information.